

LED TENNIS LIGHT 230W-420W



### > Features of OT Series

OT LED sports light are a game changer for court lighting applications. The low profile OT series utilizes high performance LEDs and precise optics to produce superior levels of illumination and uniformity. Compared with typical HID court lighting systems, the energy load is reduced by 50%.

- · High Performance, full cutoff LED.
- · More than 50% Energy Reduction vs. 1000W Metal Halide.
- · L90B10>52,000 hours expected life.
- · Direct retrofit mounting.
- · Matching poles & brackets available.
- · Light weight for easy installation (23 lbs.).
- · Consistent lumen output over fixture life.
- · Instant on and dimmable
- · Optional wireless control available.
- · Standard 5-Years warranty.
- · Built-in surge protection.
- · Photometric tested in accordance with IESNA standards.























































## > Explore the Flexibility

# why should be flexible with Light

- A colder white light optimizes performance while a warmer one is more favorable to people and animal natural cycles. What if the light can be flexible? The OT **Dual LEDs CCT adjustable solution** offers you the choice to use the right color temperature at any time. Whether it relies on preprogrammed scenarios, uses sensors or a mix of all, the CCT adjustable solution offers you the flexibility to provide the right level with the right color temperature at the right place and the right time.
- With using two types of LEDs (e.a. 3000K and 5000K), you can select one of the two color temperatures or mix both at various levels (dimming) to create a palette of color temperatures.
- As lenses cover the complete LED, the light distribution remains unchanged whatever you select.

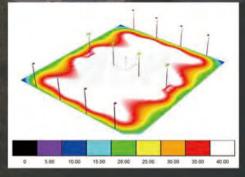
## >Photometrics

Accurate light distribution design, Flexible to match the project requirements:

TYPE III (T301) TYPE III (T302) TYPE IV (T401) TYPE IV (T402)

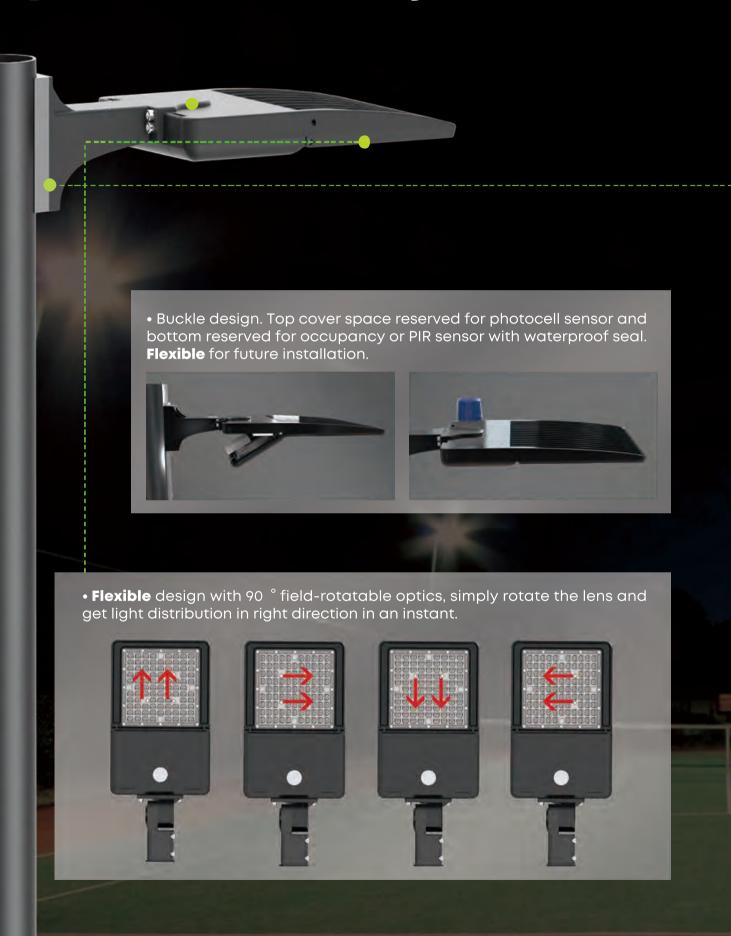
TYPE V (T501) TYPE V (T502) TYPE V (T512)





High performance, multifaceted, reflector provides uniform Forward Throw (FT) distribution with sharp backlight cutoff. Photometric data is tested in accordance with IESNA guidelines.

# > Explore the Flexibility



• Up to 7 installation methods (brackets) can be suitable for different installation scenarios, quickly adapt to the needs of the project. Convenient and **Flexible.** 



Type A Slipfitter





Type B Adjustable Arm Mount





Type C Yoke Mount





Type D Slide & Lock Mount





Type E Square Pole Mount





Type F Round Pole Mount





Type G Trunnion Mount





#### **Parameter Table**

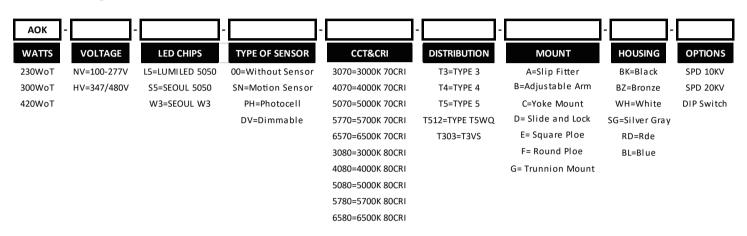
#### **Electrical Data**

Model		AOK-230WoT	AOK-300WoT	AOK-420WoT					
Power(W)		230 W	300 W	420 W					
Input voltage		10	00-277VAC, 50/60Hz, 347/480VAC optional						
ГНD		7.70%	3.90%	7.70%					
PF		0.99	0.99	0.99					
Operating temperature			-40°C to 50°C (-40 °F to 122 °F)						
Control Option		DALI, 1-10V/PWM / timer dimming, Nema, Zhaga, Presence detection sensor. Dim-to-Off with standby power <= 0.5W. DIP swtich.							
Driver	ver Meanwell / Inventronics/Sosen								
Surge Protection			10kV / 20kV optional						
Photometric Data									
Efficacy(Im/W) (LUMILEDS,Std. Dev. ±3%)	T301	135 lm/W	126 lm/W						
	T302	160 lm/W	153 lm/W	142 lm/W					
	T401	135 lm/W	131 lm/W						
	T402	160 lm/W	149 lm/W	139 lm/W					
_	T501	133 lm/W	130 lm/W						
	T502	157 lm/W	155 lm/W	145 lm/W					
	T302	170 lm/W	167 lm/W	156 lm/W					
efficacy(Im/W)	T402	170 lm/W	160 lm/W	150 lm/W					
(SOULE,Std. Dev. ±3%)	T502	172 lm/W	170 lm/W	160 lm/W					
	T301	31123 lm	37868 lm						
	T302	36908 lm	45817 lm	59512 lm					
	T401	31121 lm	39157 lm						
LUMILEDS)	T402	36911 lm	44763 lm	58579 lm					
_	T501	30492 lm	38953 lm						
	T502	36052 lm	46479 lm	60867 lm					
	T302	39156 lm	50167 lm	65599 lm					
uminous flux (lm)	T402	39185 lm	48053 lm	63203 lm					
SEOUL)	T502	39569 lm	51087 lm	67305 lm					
JLOR			= 0%, @ Luminaire inclination 0°						
CCT			3000K, 4000K, 5000K, 5700K, 6500K						
CRI	70Ra, 80Ra, 90Ra optional								
Beam angle									
ED Manufacturer		LUMILEDS/SEOUL							
ED model		L	umileds 3030/Lumileds 5050/SEOUL 5050						
	T301	0.099	0.128						
	T302	0.055	0.071	0.099					
Working current of	T401	0.099	0.128						
ingle LED (mA)	T402	0.055	0.071	0.099					
_	T501	0.099	0.128						
	T502	0.055	0.071	0.099					
ens	Polycarbonate (Better impact resistance than glass)								
Mechanical Data									
P/IK		IP66/IK1	0, according to standard EN 60529 and EN 62262						
/ibration resistance			3G, conform to standard IEC 68-2-6.						
vibration resistance			36, comorm to standard rec 66-2-6.						
SCx		Front: 0.179268m²; Front-side: 0.0196 m²; Side: 0.03342 m²	Front: 0.201256m²; Fron Side: 0.0468						
Housing/Materials		Heavy-duty die-cast aluminum (EN AC-46100)							
Surface treatment			poxy primer + Anti-UV thermosetting polyester (for o	extremely corrosive environments).					
Painting			Black, Bronze, Custom request						
Cable		Pre-wir	ed with a 70 cm cable (Other lengths on request)						
Mounting		Slip fitter/Arm mour	t/Yoke mount/Slide & lock/Square pole/Round pole,	/Trunnion					
Others									
			100040 - 50000						
ifespan		L90B10 > 52000h, @Tq 25°C							
Warranty		5 years (Warranty extension up to 10 years on request)							
Certification			CE/ENEC/SAA/RoHS,For other certificates please requi						
Product size		600*410*185mm	650*423*380mm	650*440*390mm					
Net weight(±10%)		5.6kg	8.9kg	9.6kg					
Recommended installation he	eight	Genera	al 4-12m, based on actual project requirements						
Application field		Suitable for area lighting such as Tennis court							

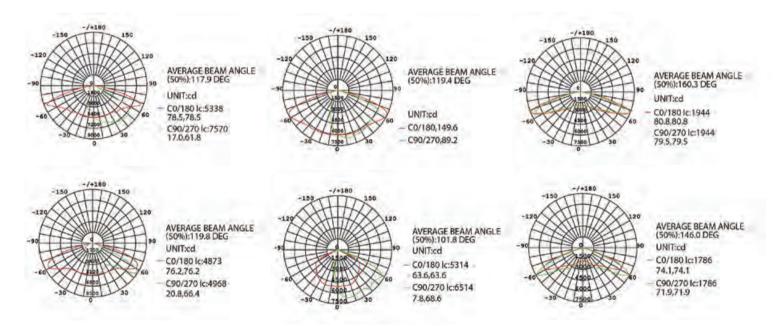
#### **Dual LEDs CCT adjustable solution specification**

Watt(W)	LED Chips	сст	Current Output(mA)	Power(W) —	Efficacy		
	LED Chips				T302	T402	T502
230 C84+W84	3000		228.5	144	147	149	
	COANNOA	4000	1315	218.6	163	166	168
	C84+VV84	5000		225.1	158	161	161
		5700		228.5	152	155	157

### **Ordering Information**



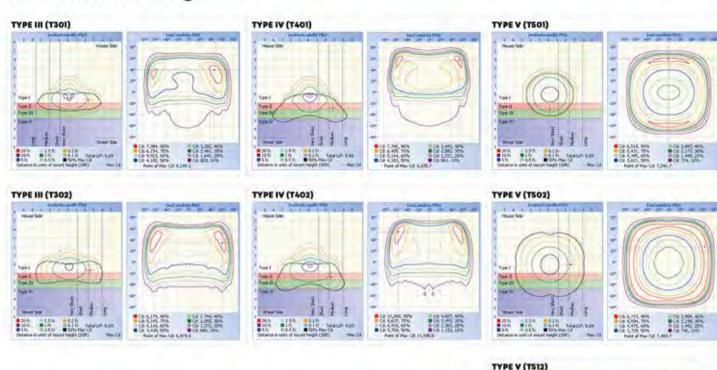
### **Photometry**



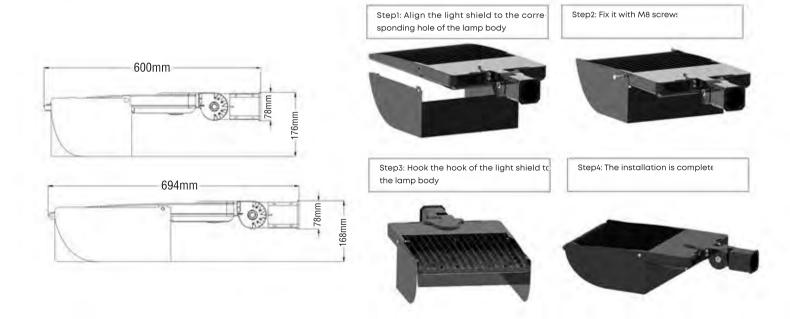
<sup>\*</sup>All published Luminaire photometric testing performed to IESNA LM-79-08 standards by a NVLAP accredited Laboratory.



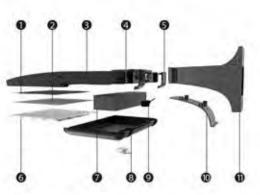
### Illuminance Diagram



### **Dimension and Visor Installation Method**

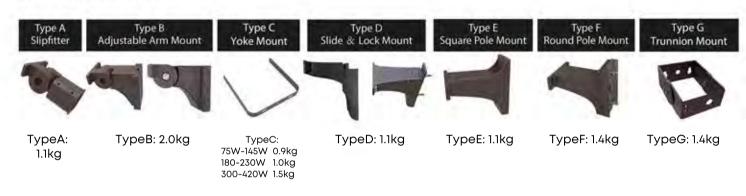


#### **Construction Features**



- 1. Super efficient heat dissipation layer
- 2. Light source: PCB board with LEDs
- 3. Die casting aluminum unibody main housing, IP66
- 4. Space for 5/7 pin receptacle upgradable for photocell sensor and smart systems
- 5. Tool free buckle to driver access panel
- 6. Optical grade rotatable PC lens Type III / IV / V
- 7. Top level 1-10V dimmable driver 100-277V / 347V / 480V optional
- 8. Tool free driver access panel with space reserved for occupancy sensor covered by removable cap fits with Wattstopper FSP sensor
- 9. Surge protection device
- 10. Bracket access panel for wiring
- 11. Exchangable bracket fits round / square pole. Other brackets optional such as yoke, trunnion, etc

#### **Accessories**



3 pin/7 pin receptacle DIP Switch Visor (Light shield) Photocell Shorting cap PIR sensor

\*As the products are upgraded, the accessories may differ from those described in the pictures. Please consult with our sales team for updated details and order separately.

specifications are subject to change without notice.



# **Illuminate Your Future**



wally@aokledlight.com www.aokledlight.com +1 626-986-4050 (US) +86 755 2357 9148 (CN)

Manufacturing: Building 1 & 4, St. George's Science and Technology Industrial Park, Shajing Street, Shenzhen, China, 518124.

Fuzhou HQ: Room 301, Yujing Business Center Zone 1, No. 12 Baihuazhou road, Cangshan district, Fuzhou, China, 350007

NorthAmerica HQ: 18541 E Gale Ave, City of Industry, CA91748 USA

Copyright @2022AOK LED LIGHT CO., LTD. All Right Reserved.